

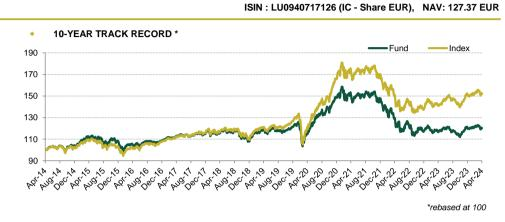
UBAM - GLOBAL CONVERTIBLE BOND

Monthly Institutional Factsheet | 30.04.2024

Marketing Communication for Professional Investors in Switzerland or Professional Investors as defined by the relevant laws, Fund classification under the Sustainable Financial Disclosure Regulation (SFDR): Article 8

PERFORMANCE & KEY METRICS

PERFORMANCE				
	Fund ¹	Index ²		
April 2024	-2.50%	-2.54%		
YTD	-0.99%	-0.26%		
1Y	2.46%	6.98%		
3Y	-20.55%	-12.40%		
5Y	1.16%	25.35%		
10Y	20.05%	51.75%		
Since 31.12.2012**	42.58%	86.31%		
2023	3.33%	10.39%		
2022	-20.45%	-18.90%		
2021	-0.77%	2.07%		

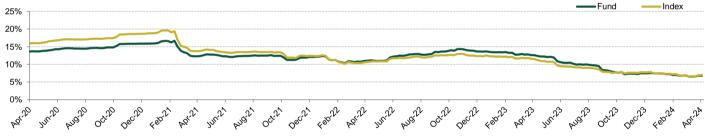


not a guide to current or future results. See the disclaimer at the end of this document.

The fund is actively managed. Past performance is

**The chart represents the performance of the strategy starting 31.12.2012 as before that date, the portfolio (officially launched on 30.11.2012) was in its ramp-up phase.

1 YEAR-ROLLING VOLATILITY



KEY METRICS

	Fund	Index		Fund	Index
Annualised Volatility*	11.6%	12.3%	Convexity +20%	9.4%	8.2%
Equity Sensitivity	43.6%	37.5%	Convexity -20%	-7.3%	-6.7%
Duration	3.34	3.47	Spread (in bps)	181	288
Interest Rate Sensitivity	1.63	1.62	Active share	530.1	-
Current Yield	1.2%	1.6%	A.U.M. (EUR Mn)	160.24	-
Distance to Bond Floor****	15.5%	17.9%			

*Statistic computed over the last 5 years

Source: UBP Asset Management (France)** and Refinitiv as at 30.04.2024

**UBP Asset Management (France), is a subsidiary of Union Bancaire Privée, UBP SA.

**** normalised distance to bond floor, including mandatories and options

¹ Based on UBAM - Global Convertible Bond IC-Share net of fees, EUR, ISIN: LU0940717126.

The performance presented includes the past performance of the former master fund, UBAM Convertibles Global since its inception on 30/11/2012 until the launch of the sub-fund UBAM -Global Convertible Bond on 23/08/2013. The sub-fund UBAM - Global Convertible Bond, part of the Luxembourg-domiciled UBAM SICAV, has gone through a series of changes leading to its restructuring from a feeder sub-fund of UBAM Convertibles Global (launched on 23/08/2013) into a sub-fund that invests directly and follows a similar management policy to that of its master sub-fund, UBAM Convertibles Global.

² The index is the Refinitiv Convertible Global Hedged (EUR), provided for information purposes only. The investment objective does not aim to replicate the index.

PORTFOLIO BREAKDOWNS



UBP Asset Management (France) | UBAM - Global Convertible Bond | Monthly Institutional Factsheet

UBP Asset Management (France) | UBAM - Global Convertible Bond | Monthly Institutional Factsheet

0.0% 6.0% 0.0%/4% 0% 0% 10% 20% 30%

18.2

12.7%

GEOGRAPHICAL SPLIT

RATING (INCL. SHADOW)

0.0% 0.1%

0.0%

0.0%

AAA

BBB

BB

CCC

NR

Others

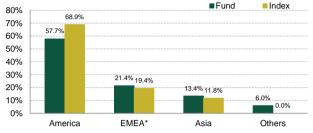
Cash

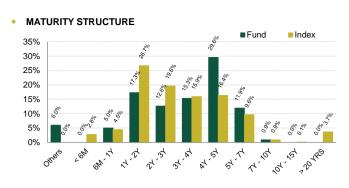
В

AA 📕 8:9%

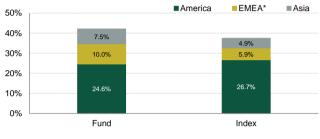
А

•





• EQUITY SENSITIVITY PER REGION



* Europe, Middle East and Africa

Source: UBP Asset Management (France) and Refinitiv as at 30.04.2024

The index is the Refinitiv Convertible Global Hedged (EUR), provided for information purposes only. The investment objective does not aim to replicate the index.

Index

40%

31.2%

30.0%

Fund

24.0%

TOP 10 HOLDINGS

		Equity			
Name	Weight	Sensitivity	Country	Sector	Rating
AKAMAI TECHNOLOGIES INC AKAM 0.375 01-Sep-2027	2.3%	52.8%	United States	Information Technology	BBB
NEXTERA ENERGY CAPITAL HOLDINGS INC NEE 3 01-Mar-20	2.1%	55.4%	United States	Utilities	Α
DEXCOM INC DXCM 0.375 15-May-2028	2.1%	48.0%	United States	Health Care	BB
BENTLEY SYSTEMS INCORPORATED BSY 0.125 15-Jan-2026	2.0%	40.5%	United States	Information Technology	BB
CELLNEX TELECOM SA CLNXSM 0.5 05-Jul-2028	1.9%	38.1%	Spain	Communication Services	BBB
UBER TECHNOLOGIES INC UBER 0.875 01-Dec-2028	1.8%	58.5%	United States	Industrials	BB
ON SEMICONDUCTOR CORPORATION ON 0.5 01-Mar-2029	1.8%	42.5%	United States	Information Technology	BB
IBERDROLA FINANZAS SAU IBESM 0.8 07-Dec-2027	1.7%	45.2%	Spain	Utilities	Α
AMERICAN WATER CAPITAL CORP AWK 3.625 15-Jun-2026	1.7%	13.8%	United States	Utilities	А
GLOBAL PAYMENTS INC GPN 1.5 01-Mar-2031	1.6%	49.7%	United States	Financials	BBB

Total

19.0%

Source: UBP Asset Management (France) and Refinitiv as at 30.04.2024

PERFORMANCE CONTRIBUTION

Period	Return (gros of fees)	Fixed Income	Underlying Equity	Forex	Others
MTD	-2.41%	-0.31%	-2.38%	-0.06%	0.34%
YTD	-0.69%	0.70%	-1.52%	-0.30%	0.42%

Source: UBP Asset Management (France) and Refinitiv as at 30.04.2024 Past performance is not a guide to current or future results. See the disclaimer at the end of this document.

PERFORMANCE ATTRIBUTION*

Period	Excess Return	Fixed Income	Underlying Equity	Forex	Others
MTD	0.17%	1.90%	-0.15%	-0.04%	-1.54%
YTD	-0.43%	1.80%	-0.48%	-1.00%	-0.76%

* Relative gross peformance versus the Refinitiv Convertible Global Hedged (EUR)

Source: UBP Asset Management (France) and Refinitiv as at 30.04.2024

Past performance is not a guide to current or future results. See the disclaimer at the end of this document.

TOP CONTRIBUTORS / DETRACTORS

MAIN CONTRIBUTORS

	Impact
TOTALENERGIES	0.07%
U ACCESS CHINA CV BOND ZC CNH	0.06%
NEXTERA ENERGY INC	0.06%
BOSIDENG INTERNATIONAL LTD	0.05%
WESTERN DIGITAL CORP	0.05%

Source: UBP Asset Management (France) and Refinitiv as at 30.04.2024

Past performance is not a guide to current or future results. See the disclaimer at the end of this document.

HISTORICAL ANALYSIS

PORTFOLIO DATA

	Apr-24	Mar-24	Feb-24	Jan-24	Dec-23	Nov-23	Oct-23
Top 10 holdings weight	21.2%	21.2%	20.7%	20.2%	20.8%	22.8%	22.2%
Number of convertible bond-like holdings	125	125	123	120	120	119	115
Average rating (incl. shadow)	BB						
Investment Grade & Cash	45.8%	44.8%	43.9%	42.8%	43.2%	43.1%	44.2%
Convexity +20%	9.4%	10.0%	9.9%	9.4%	9.8%	9.2%	7.7%
Convexity -20%	-7.3%	-7.8%	-7.6%	-7.1%	-7.4%	-7.0%	-5.5%
Implied Volatility	35.6%	35.9%	34.8%	33.7%	34.1%	34.5%	33.0%

MAIN DETRACTORS

DEXCOM INC

UBER TECHNOLOGIES INC

LIVE NATION ENTERTAINMENT INC

COINBASE GLOBAL INC CLASS A

RIVIAN AUTOMOTIVE INC CLASS A

Impact

-0.16%

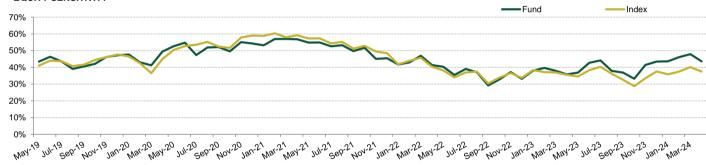
-0.12%

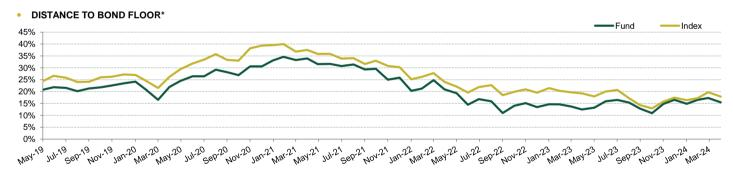
-0.11%

-0.10%

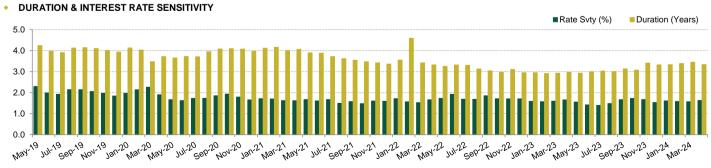
-0.09%

EQUITY SENSITIVITY

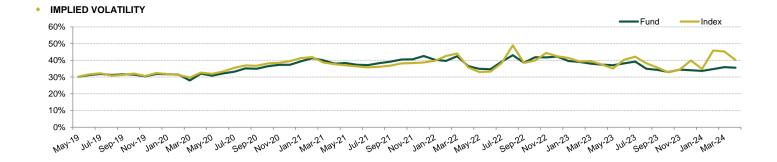


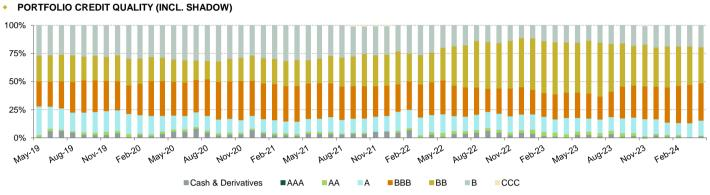


*Important notice: adjustment made in the distance to bond floor metric calculation, to take into account mandatories and listed option holdings. The historic chart has been reviewed accordingly.



Source: UBP Asset Management (France) and Refinitiv as at 30.04.2024





Source: UBP Asset Management (France) and Refinitiv as at 30.04.2024

The index is the Refinitiv Convertible Global Hedged (EUR), provided for information purposes only. The investment objective does not aim to replicate the index.

ESG SECTION

ESG Quality Score and Rating

	Fund	Index
ESG Quality Score	6.6	6.0
Environmental	6.0	5.7
Social	4.8	4.6
Governance	5.9	5.6
ESG Rating	Α	Α

Sources: UBP and MSCI ESG Research LLC – Reproduced by permission; data as at 30.04.2024 ESG Quality Score /10

Weighted Average Carbon Intensity (Tons CO2 / Sales in million of USD)

	Fund	Index
Weight Average Carbon Intensity	142.6	226.1

Source: @2024 MSCI ESG Research LLC - Reproduced by permission; data as at 30.04.2024

Although UBP SA's information providers, including without limitation, MSCI ESG Research LLC and its affiliates (the "ESG Parties"), obtain information from sources they consider reliable, none of the ESG Parties warrants or guarantees the originality, accuracy and/or completeness of any data herein. None of the ESG Parties makes any express or implied warranties of any kind, and the ESG Parties hereby expressly disclaim all warranties of merchantability and fitness for a particular purpose, with respect to any data herein. None of the ESG Parties have any liability for any errors or omissions in connection with any data herein. Further, without limiting any of the foregoing, in no event shall any of the ESG Parties have any liability for any direct, indirect, special, punitive, consequential or any other damages (including lost profits) even if notified of the possibility of such damages.

APPENDIX

ESG Rating

The ESG Rating is derived from ESG Quality Score. The score is mapped to a seven-letter scale: best (AAA) to worst (CCC). The ESG Quality Score is mapped to a Letter Rating as follows: [8.6,10] -> AA; [7.1, 8.6] -> AA; [5.7, 7.1] -> A; [4.3, 5.7] -> BBB; [2.9, 4.3] -> BB; [1.4, 2.9] -> B, [0; 1.4] -> CCC.

ESG Quality Score

The ESG Quality Score represents either the ESG Ratings Final Industry-Adjusted Score or Government Adjusted ESG Score of the issuer. ESG Ratings indicate how well an issuer manages its most material ESG risks relative to sector peers. Government Ratings indicates overall environmental, social, and governance (ESG) performance of a region. While the three underlying scores (Environmental, Social, Governance) are absolute scores, the ESG Quality Score is relative to industry/regional peers and thus cannot be easily deducted from the three underlying scores.

Environmental Score

The ESG Environmental Score represents either the Intangible Value Assessment (IVA) Environmental Pillar Score or Government Rating Environmental Pillar Score of the issuer. The score indicates how well an issuer manages its environmental issues. Score ranges from 0-10. The Environmental Pillar Score represents the weighted average of all Key Issues that fall under the Environment Pillar.

Social Score

The ESG Social Score represents either the Intangible Value Assessment (IVA) Social Pillar Score or Government Rating Social Pillar Score of the issuer. The score indicates how well an issuer manages its social issues. Score ranges from 0-10. The Social Pillar Score represents the weighted average of all Key Issues that fall under the Social Pillar.

Governance Score

The ESG Governance Score represents either the Intangible Value Assessment (IVA) Governance Pillar Score or Government Rating Governance Pillar Score of the issuer. The score indicates how well an issuer manages its governance issues. Score ranges from 0-10. The Governance Pillar Score represents the weighted average of all Key Issues that fall under the Governance Pillar.

GENERAL INFORMATION

Name	UBAM - Global Convertible Bond	Applicable Management fee ¹	AC EUR: 1.00% IC EUR: 0.65% UC EUR: 0.65%
Legal form	Sub-fund of UBAM, Luxembourg Domiciled SICAV, UCITS	Registered Countries ²	AT, CH, DE, ES, FI, FR, IT, LU, NL, PT, SE, UK, KR, SG
Base Currency	EUR	ISIN	AC EUR LU0940716078 IC EUR: LU0940717126 UC EUR: LU0940718447
Currency Hedged Share Classes	CHF, GBP, USD, SEK	Bloomberg Ticker	AC EUR UGCBAEC LX IC EUR: UBGCBIC LX
Cut-off time	13:00 (LU time)	Investment Manager	Union Bancaire Gestion Institutionnelle (France) SAS
Inception date	30/11/2012	Depositary Bank	BNP Paribas S.A. Luxembourg Branch
Minimum Investment	None	Administrator	CACEIS Bank, Luxembourg Branch
Liquidity	Daily		

¹ Main share classes mentioned. Other share classes are available. U: RDR compliant share class. C: Capitalisation share class.

² Depending on the country, certain share classes may or may not be registered for public distribution. The registered share classes are recorded in a Key Investor Information Document (KIID). Investors are invited to inform themselves about the registered share classes or to request copies of the relevant KIIDs from the fund's headquarters, the general distributor (Union Bancaire Privée, UBP SA, Geneva), or from the local representative for their country.

DISCLAIMER

This counter that is a marketing document and is intended for informational and/or marketing purposes only. It is intended to be used only by the person(s) to whom it was delivered. It may not be reproduced (in whole or in part) or delivered, given, sent or in any other way made accessible, to any other years made accessible, to any other years made accessible, to any other person without the poir or written approval of ultimo Bancaire Prive, UBP SA or yently of the UBP. This document reflects the opinion of UBP as of the date of issue. This document is for distribution, only to persons and must not be acted on or relied on by persons who are not Relevant Persons. It is not intended for distribution, publication, or use would be unlawful to not is it directed only a Relevant Persons. This is not intended for distribution, publication, or use would be unlawful to not is the content of this document the analysts and is not be considered financial research. It is not studeed for the information projections or opinies contained the information scenaria privace or completeness. UBP makes no representations, provides no warranty and gives no undertaking, express or implicit, ergarding any of the information projections or opinies contained therein, nor does in taccept any itability whatsoever for any errors, omissions or misstatements. The information contained herein is subject to change without prior notice. UBP gives no undertaking to update this document or to correct any inaccuracies in twist. The information contained herein is subject to change without prior notice. UBP gives no undertaking to update this document in the section on files and as the set or opicetions or opinient ense. Any capital takes that may be terivard-looking statements of not agaited for on threas esc or all as well as relevant and there increases or decreases in its works or to any inaccurate files to any accurate is the work or any accurate is the work or any accurate is the work or any accurate is the work oreases or indicated in the d

Intresting to a suparise in the CFD tables of the DSG parties in the production, in the data of the may prove to be incorrect or incomplete. Although UBP applies a proven selection process of such third-party providers, its processes and proprietary ESG methodologies. Most of the ESG factors information is based on historical data that they may not reflect the future ESG performance or risks of the investment. ESG information Bancaire Prive/exe UBP SA, ESG information providers (the "ESG Parties") obtain information from socies they consider reliable, none of the ESG Parties shall have any liability of any express or implied warranties of any kind, and the ESG Parties hereby expressly disclaim all warranties of merchantability and fitness for a particular purpose, with respect to any data herein. None of the ESG Parties shall have any liability for any errors or omissions in connection with any data herein. Numerical shall any of the ESG Parties shall have any liability for any errors or omissions in connection with any data herein. Numerical shall any of the ESG Parties shall have any liability for any errors or omissions in connection with any data herein. Numerical shall any of the ESG Parties have any liability for any disting for any data herein. Numerical and any retros or omissions in connection with any data herein. Numerical shall any of the ESG Parties have any liability for any errors or or omissions in connection with any data herein. Numerical shall any of the ESG Parties have any liability for any errors or omissions in connection with any data herein. Numerical here and the ESG Parties have any liability for any errors or omission in connection with any data herein. Numerical here any liability of any errors or or omissions in connection with any data herein. Numerical herein shall any of the ESG Parties have any liability for any errors or or omissions in connection with any data herein. Numerical herein shall any of the ESG Parties have any liability for any direct data herein. Numerical herein

This content is being made available in the following countries

Switzerland: UBP is authorised and regulated in Switzerland by the Swiss Financial Market Supervisory Authority (FINMA). The head office is Union Bancaire Privée, UBP SA, 96-98 rue du Rhône, P.O. Box 1320, 1211 Geneva 1, Switzerland. ubp@ubp.com | www.ubp.com

United Kingdom: UBP is authorised in the United Kingdom by the Prudential Regulation Authority (PRA) and is subject to regulation by the Financial Conduct Authority (FCA) and limited regulation by the PRA

France: Sales and distribution are carried out by Union Bancaire Gestion Institutionnelle (France) SAS, a management company licensed by the French Autorité des Marchés Financiers, - licence n° AMF GP98041; 116, av. des Champs Elysées I 75008 Paris, France T +33 1 75 77 80 80 Fax +33 1 44 50 16 19 www.ubpamfrance.com

Luxembourg: through UBP Asset Management (Europe) S.A., a Management Company authorised under Chapter 15 of the Law of 17 December 2010 relating to undertakings for collective investment (the "2010 Law") and an Alternative Investment Fund Manager authorised under the Law of 12 July 2013 (the "AIFM Law"), which manages undertakings for collective investment subject to Part I of the 2010 law and other types of funds which qualify as alternative investment funds. 287-289, route d'Arton P.O. Box 79 1150 Luxembourg T+552 228 0071 F+352 228 007 221.

Hong Kong: UBP Asset Management Asia Limited (CE No.: AOB278) is licensed with the Securities and Futures Commission to carry on Type 1 – Dealing in Securities, Type 4 – Advising on Securities and Type 9 – Asset Management regulated activities. The document is intended only for Institutional or Corporate Professional Investor and not for public distribution. The contents of this document have not been reviewed by the Securities and Futures Commission in Hong Kong. Investment involves risks. Past performance is not indicative of future performance. Investors should refer to the fund prospectus for further details, including the product features and risk factors. The document is intended only for Institutional Professional Investment on to for public distribution. The contents of this document and any attachments/links contained in this document are for general information only and are not advice. The information does not take into account your specific investment objectives, financial situation and investment needs and is not designed as a substitute for professional advice. You should seek independent professional advice regarding the suitability of an investment product, taking into account your specific investment objectives, financial situation and investment needs before making an investment. The contents of this document and any attachments/links contained any attachments/links contained in this document have been prepared in good failh. UBP Asset Management Asia Limited (UBP AM Asia) and all of its affiliates accept no liability for an investment. UBP AM Asia and all of its affiliates accept no liability for any errors or omissions. Please note that the information may also have become outdated since its publication. UBP AM Asia and makes no representation that such information is accurate, reliable or complete. In particular, any information sourced from third parties is not necessarily endorsed by UBP AM Asia, and UBP AM Asia and such checked the accuracy or completeness of such third-party information.

Singapore: This document is intended only for accredited investors and institutional investors as defined under the Securities and Futures Act (Cap. 289 of Singapore) ("SFA"). Persons other than accredited investors or institutional investors (as defined investors institutional investors and institutional investors as defined under the Securities and Futures Act (Cap. 289 of Singapore) ("SFA"). Persons other than accredited investors or institutional investors as defined under the Securities and Futures Act (Cap. 289 of Singapore) ("SFA"). Persons other than accredited investors or institutional investors are accredited investors or institutional investors as a prospectus with the MSA. Scordingly, this document and any other document namerial in connection with the offer as a prospectus with the MSA. Scordingly, this document and any other document namerial in connection with the offer of sale, or invitation for subscription or purchase, of this product may not be circulated or distributed, nor may the product be offered or sold, or be made the subject of an invitation for subscription or purchase, whether directly or indirectly, to persons in Singapore ("SFA"), (i) to relevant persons pursuant to Section 274 or 304 of the Securities and Futures Act (Cap. 289) of Singapore ("SFA"), (ii) to relevant persons pursuant to Section 275(1) or 305(1), or any person pursuant to Section 275(1) or 305(2) of the SFA, and in accordance with the conditions specified in Section 275 or 305 of the SFA, or (iii) otherwise pursuant to, and in accordance with the conditions of, any other applicable provision of the SFA. This advertisement has not been reviewed by the Monetary Authority of Singapore

Any subscriptions not based on the funds' latest prospectuses, KIDs or KIIDs (as appropriate), annual or semi-annual reports or other relevant legal documents (the "Funds' Legal Documents") shall not be acceptable. The KID is also available in the local language of each country where the share class is registered and available on UBP Website: https://www.ubp.com/en/funds.html. The Funds' Legal Documents may be obtained free of charge from Union Bancaire Privée, UBP SA, 96-98 rue du Roher, P.O. Son 1320, 1211 Geneva 1, Switzerland (UBP) from UBP Asset Management (Europe) SA, 287-289 rule du Carlon, Grand Duchy of Luxembourg, and from Union Bancaire for Institutionnelle (France) SAS, 116 avenue des Champs-Elysées, 75008 Paris, France. The English version of the prospectus of the Fund as well as a summary of investor rights associated with an investment in the Fund er evailable on www.ubp.com. The fund's management company may decide to terminate or cause to terminate the arrangements made for the marketing of its collective investment undertakings in accordance with Article 93a of Directive 2009/65/EC.