



NAV: 446.94 CHF



UBAM - SWISS EQUITY

Monthly Institutional Factsheet | 30.04.2024

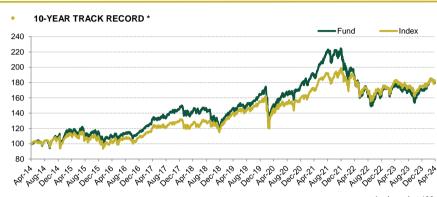
Marketing Communication for Professional Investors in Switzerland or Professional Investors as defined by the relevant laws, Fund classification under the Sustainable Financial Disclosure Regulation (SFDR): Article 8

PERFORMANCE & KEY METRICS

| PERFORMANCE | | |
|------------------|-------------------|--------------------|
| | Fund ¹ | Index ² |
| April 2024 | -2.79% | -2.44% |
| YTD | 5.08% | 3.40% |
| 1Y | 2.42% | -0.04% |
| 3Y | -4.54% | 6.26% |
| 5Y | 22.71% | 28.39% |
| 10Y | 80.05% | 80.79% |
| Since inception* | 162.72% | 152.98% |
| 2023 | 6.15% | 6.09% |
| 2022 | -27.79% | -16.48% |
| 2021 | 27.08% | 23.38% |

*Inception date : 30.06.2006

The fund is actively managed. Past performance is not a guide to current or future results. See the disclaimer at the end of this document



ISIN: LU0132668087 (IC - Share CHF)

* rebased at 100





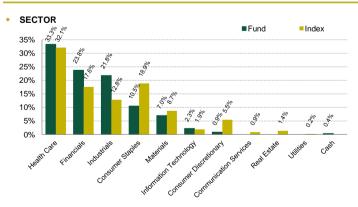
KEY METRICS**

| | Fund ¹ | Index ² | | Fund 1 | Index ² |
|-------------------------------------|-------------------|--------------------|-------------------|---------|--------------------|
| Annualised Volatility % | 16.92 | 15.07 | Sharpe Ratio | 0.26 | 0.36 |
| Annualised Tracking Error % | 5.11 | - | Information Ratio | -0.19 | - |
| Beta | 1.07 | | Jensen's Alpha % | -1.37 | - |
| Max Drawdown % | -32.82 | -23.79 | Active Share | 40.08 | - |
| Drawdown begins at | 30.12.2021 | 14.02.2020 | Dividend Yield % | 2.58 | - |
| Period to recover (number of weeks) | ≥ 83 | 43 | AUM (CHF Mn) | 1726.50 | - |

^{**}Statistics computed over the last 5 years except Active share, Dividend Yield and AUM which are based on the current portfolio holdings

Source: UBP; data as at 30.04.2024

PORTFOLIO BREAKDOWNS



Source: UBP; data as at 30.04.2024

The index is the Swiss Performance Index, provided for information purposes only. The investment objective does not aim to replicate the index.

¹ Based on UBAM - Swiss Equity IC-Share net of fees, CHF, ISIN: LU0132668087

² The index is the Swiss Performance Index, provided for information purposes only. The investment objective does not aim to replicate the index.

TOP 10 HOLDINGS

| | Portfolio Weight | Index Weight | | |
|---------------------|------------------|--------------|-------------|------------------|
| Name | (end) | (end) | Country | Sector |
| NOVARTIS NOM | 7.45% | 12.14% | Switzerland | Health Care |
| ABB LTD -NOM | 7.28% | 4.83% | Switzerland | Industrials |
| NESTLE N | 7.26% | 16.38% | Switzerland | Consumer Staples |
| UBS GROUP N | 5.90% | 5.22% | Switzerland | Financials |
| ROCHE HLDG AG | 5.71% | 10.31% | Switzerland | Health Care |
| ZURICH INSUR GRP N | 4.69% | 4.32% | Switzerland | Financials |
| ALCON N | 4.46% | 2.36% | Switzerland | Health Care |
| LONZA GROUP AG | 3.88% | 2.53% | Switzerland | Health Care |
| SIKA RG | 3.80% | 2.81% | Switzerland | Materials |
| PARTNERS GRP HLDG N | 3.55% | 1.79% | Switzerland | Financials |
| | | | | |
| Total | 54.0% | 62.7% | | |

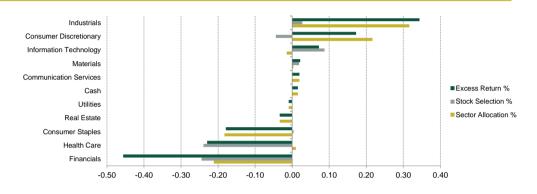
Source: UBP; data as at 30.04.2024

The index is the Swiss Performance Index, provided for information purposes only. The investment objective does not aim to replicate the index.

PERFORMANCE ATTRIBUTION

SECTOR PERFORMANCE ATTRIBUTION

| Period | 28/03/2024 - 30/04/2024 |
|-----------------|-------------------------|
| Net Return % | -2.79 |
| Index Return % | -2.44 |
| Excess Return % | -0.35 |
| Allocation % | 0.13 |
| Selection % | -0.39 |
| Currency % | 0.00 |
| Residual % | -0.00 |
| Others % | -0.09 |
| | |



Source: UBP; data as at 30.04.2024

Past performance is not a guide to current or future results. See the disclaimer at the end of this document.

TOP CONTRIBUTORS / DETRACTORS

MAIN RELATIVE CONTRIBUTORS

| | Portfolio | Index | Portfolio | Portfolio | Excess Return | | |
|---------------------|--------------|--------------|-----------|--------------|---------------|-------------|------------------------|
| Name | Weight (avg) | Weight (avg) | Return | Contribution | Contribution | Country | Sector |
| CIE FIN RICHEMONT N | | 4.64% | | | 0.22% | Switzerland | Consumer Discretionary |
| ABB LTD -NOM | 6.94% | 4.57% | 7.17% | 0.49% | 0.21% | Switzerland | Industrials |
| SANDOZ GROUP RG | 1.93% | 0.79% | 14.48% | 0.28% | 0.18% | Switzerland | Health Care |
| ACCELLERON IND RG | 2.42% | 0.22% | 6.16% | 0.14% | 0.18% | Switzerland | Industrials |
| HOLCIM N | | 2.82% | | | 0.09% | Switzerland | Materials |

MAIN RELATIVE DETRACTORS

| | Portfolio | Index | Portfolio | Portfolio | Excess Return | | |
|---------------------|--------------|--------------|-----------|--------------|---------------|-------------|------------------------|
| Name | Weight (avg) | Weight (avg) | Return | Contribution | Contribution | Country | Sector |
| NESTLE N | 7.30% | 16.41% | -1.71% | -0.11% | -0.25% | Switzerland | Consumer Staples |
| NOVARTIS NOM | 7.21% | 11.68% | 1.92% | 0.15% | -0.19% | Switzerland | Health Care |
| PARTNERS GRP HLDG N | 3.66% | 1.84% | -7.65% | -0.29% | -0.10% | Switzerland | Financials |
| PIERER MOBILITY | 0.54% | 0.02% | -19.46% | -0.12% | -0.10% | Austria | Consumer Discretionary |
| SWISS RE N | 2.55% | 1.99% | -10.45% | -0.29% | -0.09% | Switzerland | Financials |

Source: UBP; data as at 30.04.2024

The index is the Swiss Performance Index, provided for information purposes only. The investment objective does not aim to replicate the index.

Past performance is not a guide to current or future results. See the disclaimer at the end of this document.

HISTORICAL ANALYSIS

| PORTFOLIO DAT | . Δ |
|---------------|-----|

| | Apr-24 | Mar-24 | Feb-24 | Jan-24 | Dec-23 | Nov-23 | Oct-23 |
|-------------------------------|--------|--------|--------|--------|--------|--------|--------|
| Top 10 holdings weight | 54.0% | 54.0% | 53.8% | 54.0% | 53.7% | 53.3% | 53.1% |
| Number of holdings | 56 | 56 | 55 | 57 | 58 | 58 | 59 |
| Tracking Error (1 year) | 4.0% | 4.2% | 4.2% | 4.1% | 3.9% | 3.6% | 4.5% |
| Beta (1 year) | 1.10 | 1.09 | 1.12 | 1.14 | 1.13 | 1.13 | 1.17 |
| Large Caps (> CHF 10 billion) | 73.4% | 73.4% | 72.9% | 73.0% | 72.0% | 71.4% | 71.7% |
| Mid Caps (CHF 2-10 billion) | 21.4% | 21.5% | 21.8% | 21.5% | 22.1% | 21.4% | 20.6% |
| Small Caps (< CHF 2 billion) | 5.2% | 5.1% | 5.4% | 5.5% | 5.9% | 7.2% | 7.6% |

• BETA AND TRACKING ERROR - TRAILING 52 WEEKS



Source: UBP; data as at 30.04.2024

ESG SECTION

ESG Quality Score and Rating

| | Fund | Index |
|-------------------|------|-------|
| ESG Quality Score | 7.8 | 7.6 |
| Environmental | 6.1 | 6.0 |
| Social | 5.4 | 5.2 |
| Governance | 6.5 | 6.2 |
| ESG Rating | AA | AA |

Sources: UBP and MSCI ESG Research LLC – Reproduced by permission; data as at 30.04.2024 ESG Quality Score /10

Weighted Average Carbon Intensity (Tons CO2 / Sales in million of USD)

| | Fund | Index |
|---------------------------------|------|-------|
| Weight Average Carbon Intensity | 22.8 | 94.7 |

Source: @2024 MSCI ESG Research LLC - Reproduced by permission; data as at 30.04.2024

Although UBP SA's information providers, including without limitation, MSCI ESG Research LLC and its affiliates (the "ESG Parties"), obtain information from sources they consider reliable, none of the ESG Parties warrants or guarantees the originality, accuracy and/or completeness of any data herein. None of the ESG Parties makes any express or implied warranties of any kind, and the ESG Parties hereby expressly disclaim all warranties of merchantability and fitness for a particular purpose, with respect to any data herein. None of the ESG Parties shall have any liability for any errors or omissions in connection with any data herein. Further, without limiting any of the foregoing, in no event shall any of the ESG Parties have any liability for any direct, indirect, special, punitive, consequential or any other damages (including lost profits) even if notified of the possibility of such damages.

APPENDIX

ESG Rating

The ESG Rating is derived from ESG Quality Score. The score is mapped to a seven-letter scale: best (AAA) to worst (CCC). The ESG Quality Score is mapped to a Letter Rating as follows: [8.6,10] -> AAA; [7.1, 8.6] -> AAA; [5.7, 7.1] -> A; [4.3, 5.7] -> BB; [2.9, 4.3] -> BB; [1.4, 2.9] -> B, [0; 1.4] -> CCC.

ESG Quality Score

The ESG Quality Score represents either the ESG Ratings Final Industry-Adjusted Score or Government Adjusted ESG Score of the issuer. ESG Ratings indicate how well an issuer manages its most material ESG risks relative to sector peers. Government Ratings indicates overall environmental, social, and governance (ESG) performance of a region. While the three underlying scores (Environmental, Social, Governance) are absolute scores, the ESG Quality Score is relative to industry/regional peers and thus cannot be easily deducted from the three underlying scores.

• Environmental Score

The ESG Environmental Score represents either the Intangible Value Assessment (IVA) Environmental Pillar Score or Government Rating Environmental Pillar Score of the issuer. The score indicates how well an issuer manages its environmental issues. Score ranges from 0-10. The Environmental Pillar Score represents the weighted average of all Key Issues that fall under the Environment Pillar.

Social Score

The ESG Social Score represents either the Intangible Value Assessment (IVA) Social Pillar Score or Government Rating Social Pillar Score of the issuer. The score indicates how well an issuer manages its social issues. Score ranges from 0-10. The Social Pillar Score represents the weighted average of all Key Issues that fall under the Social Pillar.

Governance Score

The ESG Governance Score represents either the Intangible Value Assessment (IVA) Governance Pillar Score or Government Rating Governance Pillar Score of the issuer. The score indicates how well an issuer manages its governance issues. Score ranges from 0-10. The Governance Pillar Score represents the weighted average of all Key Issues that fall under the Governance Pillar.

UBAM - Swiss Equity Applicable Management AC CHF: 1.00% IPC CHF: 0.45% Name

IC CHF: 0.65%

UC CHF: 0.65% Sub-fund of UBAM, Luxembourg Domiciled SICAV, Performance fee 15% above SPI Legal form

UCITS (applicable only to P-shares)

Base Currency CHE AT, CH, DE, ES, FI, FR, IT, LU, NL, NO, SE, UK, SG, Registered Countries²

Currency Hedged Share Classes CHF, AUD, EUR, USD, GBP, SEK ISIN AC CHF: LU0073503921 IPC CHF: LU1861475538

IC CHF: LU0132668087 UC CHF: LU0862308441

AC CHF: UBSSWEQ LX Cut-off time 13:00 (LU time) **Bloomberg Ticker**

IC CHF: UBSSWIC LX

30/06/2006* Union Bancaire Privée, UBP SA Inception date Investment Manager

None BNP Paribas S.A. Luxembourg Branch Minimum Investment Depositary Bank

Liquidity Daily **Administrator** CACEIS Bank, Luxembourg Branch

1 Main share classes mentioned. Other share classes are available. I: Institutional share class. U: RDR compliant share class. C: Capitalisation share class. P: Performance-fee share class.

Subscriptions to shares of the Fund can only be made on the basis of the current Key Investor Information Document (KIID), the full prospectus of the Fund, accompanied by the latest available audited annual report and the latest semi-annual report, if published thereafter and available from the fund's headquarters, the general distributor (Union Bancaire Privée, UBP SÁ, Geneva), or from the local representative for their country.

DISCLAIMER

This is a marketing document and is intended for informational and/or marketing purposes only. It is intended to be used only by the person(s) to whom it was delivered. It may not be reproduced (in whole or in part) or delivered, given, sent or in any other way made accessible, to any other person without the prior written approval of Union Bancaire Privée, UBP SA or any entity of the UBP Group (UBP). This document reflects the opinion of UBP as of the date of issue. This document is of distribution only to persons who are Professional clients in Switzerland or Professional clients or an equivalent category of investor as defined by the relevant laws (all such persons together being referred to as "Relevant Persons."). This document is directed only at Relevant Persons and must not be acted on or relied on by persons when are the relevant laws (all such persons together being referred to as "Relevant Persons."). This document reliable source is not included for distribution, publication, or use, in whole or in part, in any intriscition where such distribution, publication, or use, in whole or in part, in any intriscition where such distribution, publication, or use, would be unlawful, nor is it directed at any person or entity at which it would be unlawful to direct such a document. In particular, this document may not be distributed in the United States of America and/or to US persons (including US citizens residing outside the United States of America.) This document has not been produced by UBP's financial analysts and is not to be considered financial research. It is not subject to any guidelines on financial research and independence of financial analysis. Reasonable efforts have been made to ensure that the content of this document is based on information and also obtained from reliable sources. However, UBP has not verified the information from third sources in this document and does not agurantee its accuracy or completeness. UBP makes no representations, provides no warranty and gives no undertaking ou exchange rates may cause increases or decreases in investors' returns. All statements of historical fact in this document are "forward-looking statements". Forward-looking statements of not guarantee future performances. The financial projections included in this document do not constitute forecasts or budgets; they are purely illustrative examples based on a series of current expectations and assumptions which may not eventuate. The actual performance, results, financial condition and prospects of an investment interest may differ materially from those expressed or implied by the forward-looking statements in this document as the projected or targeted returns are inherently subject to significant economic, market and other uncertainties that may adversely affect performance. Use a loss disclaims any obligation to update to make a result of new information, future events or otherwise. The contents of this document should not be constructed as any form of advice or recommendation to purchase or sell any security or funds. It does not replace a prospectus or any other legal documents, which can be obtained free of charge from the registered office of a fund or from UBP. The opinions herein do not take into account individual investors' circumstances. Investors are invited to carefully read the risk warnings and the regulations set out in the prospectus or other legal documents and are advised to seek professional counsel from their financial, legal and tax advisors. The tax treatment of any investment in a Fund depends on the investor's individual circumstances and may be subject to change in the future. This document should not be deemed an offer nor a solicitation to buy, subscribe to, or sell any currency, funds, products, or financial instruments, to make any investment, or to particular trading strategy in any jurisdiction where such an offer or solicitation would not be authorised, or to any person to whom it would be unlawful to make such an offer or solicitation well in the prospectus. The subscribed in t

This content is being made available in the following countries:

Switzerland: UBP is authorised and regulated in Switzerland by the Swiss Financial Market Supervisory Authority (FINMA). The head office is Union Bancaire Privée, UBP SA, 96-98 rue du Rhône, P.O. Box 1320, 1211 Geneva 1, Switzerland. ubp@ubp.com | www.ubp.com

United Kingdom: UBP is authorised in the United Kingdom by the Prudential Regulation Authority (PRA) and is subject to regulation by the Financial Conduct Authority (FCA) and limited regulation by the PRA

France: Sales and distribution are carried out by Union Bancaire Gestion Institutionnelle (France) SAS, a management company licensed by the French Autorité des Marchés Financiers, - licence n° AMF GP98041; 116, av. des Champs Elysées I 75008 Paris, France T +33 1 75 77 80 80 Fax +33 1 44 50 16 19 www.ubpamfrance.com

Luxembourg: through UBP Asset Management (Europe) S.A., a Management Company authorised under Chapter 15 of the Law of 17 December 2010 relating to undertakings for collective investment (the "2010 Law") and an Alternative Investment Fund Manager authorised under the Law of 12 July 2013 (the "AIFM Law"), which manages undertakings for collective investment subject to Part I of the 2010 law and other types of funds which quality as alternative investment funds. 287-289, route d7Arton P.O. 80x 79 1150 Luxembourg T - 8352 228 007-1 F - 4532 228 007-1 F - 8352 2

Hong Kong: UBP Asset Management Asia Limited (CE No.: AOB278) is licensed with the Securities and Futures Commission to carry on Type 1 – Dealing in Securities, Type 4 – Advising on Securities and Type 9 – Asset Management regulated activities. The document is intended only for Institutional or Corporate Professional Investor and not for public distribution. The contents of this document have not been reviewed by the Securities and Futures Commission in Hong Kong. Investment involves risks. Past performance is not indicative of future performance. Investors should refer to the fund prospectus for further details, including the product relatures and risk factors. The document is intended only for Institutional Professional Investor and not for public distribution. The contents of this document and any attachments/links contained in this document are for general information only and are not advice. The information does not take into account your specific investment objectives, financial situation and investment needs and is not designed as a substitute for professional advice. You should seek independent professional advice regarding the suitability of an investment product, taking into account your specific investment objectives, financial situation and investment needs before making an investment. The contents of this document and any attachments/links contained in this document have been prepared in good faith. UBP Asset Management Asia Limited (UBP AM Asia) and all of its affiliates accept no liability for any errors or omissions. Please note that the information may also have become outdated since its publication. UBP AM Asia makes no representation that such information is accurate, reliable or complete. In particular, any information sourced from third parties is not necessarily endorsed by UBP AM Asia, and UBP AM Asia has not checked the accuracy or completeness of such third-party information.

Singapore: This document is intended only for accredited investors and institutional investors as defined under the Securities and Future as Act (Cap. 289 of Singapore) ("SFA"). Persons other than accredited investors or institutional investors under the SFA. This document has not been registered as a prospectus with the MAS. Accordingly, this document or material in connection with the offer or sale, or invitation for subscription or purchase, of this product may not be circulated or distributed, nor may the product be offered or sold, or be made the subject of an invitation for subscription or purchase, whether directly or indirectly, to persons in Singapore other t han (i) to institutional investors under Section 275 or 304 of the Securities and Futures Act (Cap. 289) of Singapore) pursuant to Section 275 (1) or 305(1) or any person pursuant to Section 275 or 305 of the SFA, and in accordance with the conditions specified in Section 275 or 305 of the SFA, and in accordance with the conditions of, any other applicable provision of the SFA. This advertisement has not been reviewed by the Monetary Authority of Singapore

Any subscriptions not based on the funds' latest prospectuses, KIDs or KIIDs (as appropriate), annual or semi-annual reports or other relevant legal documents (the "Funds' Legal Documents") shall not be acceptable. The KID is also available in the local language of each country where the share class is registered and available on UBP Website: https://www.ubp.com/en/funds.html. The Funds' Legal Documents may be obtained free of charge from Union Bancaire Privée, UBP SA, 96-98 rue du Rhône, P.O. Box 1320, 1211 Geneve 1, Switzerland (UBP), from UBP Asset Management (Europe) SA, 287–289 route d'Arlon, 1150 Luxembourg, Grand Ducly of Luxembourg, and from Union Bancaire Gestion Institutionnelle (France) SAS, 116 avenue des Champs-Elysées, 75008 Paris, France. The English version of the prospectus of the Fund as well as a summary of investor rights associated with an investment in the Fund are available on www.ubp.com. The fund's management company may decide to terminate or cause to terminate the arrangements made for the marketing of its collective investment undertakings in accordance with Article 93a of Directive 2009/65/EC. The Swiss representative and paying agent of the foreign funds mentioned herein is UBP. The Funds' Legal Documents may be obtained free of charge from UBP, as indicated above.

² We remind you that depending on the country, certain share classes may or may not be registered. Please inform yourself about them before any subscription.

^{*} Inception date corresponds to when Martin Moller arrived in the team.