







UBAM - 30 GLOBAL LEADERS EQUITY

Monthly Institutional Factsheet | 30.04.2024

Marketing Communication for Professional Investors in Switzerland or Professional Investors as defined by the relevant laws, Fund classification under the Sustainable Financial Disclosure Regulation (SFDR): Article 8

PERFORMANCE & KEY METRICS

PERFORMANCE						
	Fund ¹	Index ²				
April 2024	-4.34%	-3.25%				
YTD	0.74%	4.63%				
1Y	9.67%	17.46%				
3Y	10.47%	13.36%				
5Y	64.99%	57.03%				
10Y	154.89%	119.82%				
Since inception*	202.07%	166.51%				
2023	20.44%	22.20%				
2022	-22.90%	-18.36%				
2021	31.20%	18.54%				

*Inception date: 17.01.2013

The fund is actively managed. Past performance is not a guide to current or future results. See the disclaimer at the end of this document.

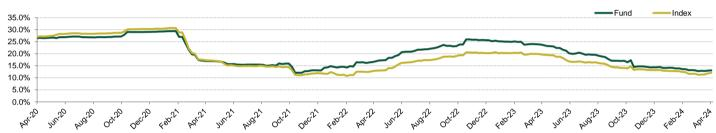
ISIN: LU0878192136 (IC - Share USD)

NAV: 302.07 USD



* rebased at 100





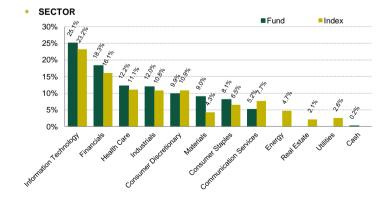
KEY METRICS**

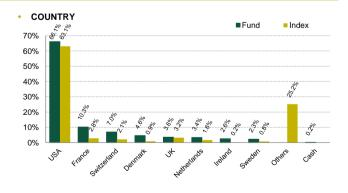
	Fund ¹	Index ²		Fund ¹	Index ²
Annualised Volatility %	19.91	18.58	Sharpe Ratio	0.43	0.40
Annualised Tracking Error %	6.39	-	Information Ratio	0.19	-
Beta	1.02	-	Jensen's Alpha %	1.13	-
Max Drawdown %	-31.55	-31.39	Active Share	86.28	-
Drawdown begins at	31.12.2021	14.02.2020	Dividend Yield %	1.19	-
Period to recover (number of weeks)	≥ 80	23	AUM (USD Mn)	2440.08	-

^{**}Statistics computed over the last 5 years except Active share, Dividend Yield and AUM which are based on the current portfolio holdings

Source: UBP; data as at 30.04.2024

PORTFOLIO BREAKDOWNS





¹ Based on UBAM - 30 Global Leaders Equity IC-Share net of fees, USD, ISIN: LU0878192136

² The index is the MSCI AC World NR USD, provided for information purposes only. The investment objective does not aim to replicate the index.

CURRENCY 70% 60% 50% 40% 30% 20% 10% 0% USD EUR GBP SEK CHF DKK Others

Source: UBP; data as at 30.04.2024

The index is the MSCI AC World NR USD, provided for information purposes only. The investment objective does not aim to replicate the index.

TOP 10 HOLDINGS

Nama	Portfolio Weight	Index Weight	0	0
Name	(end)	(end)	Country	Sector
MICROSOFT CORP	6.94%	3.95%	USA	Information Technology
ALPHABET-C	5.17%	1.22%	USA	Communication Services
NOVO NORD BR/RG-B	4.64%	0.61%	Denmark	Health Care
SCHNEIDER ELECTRIC	4.52%	0.18%	France	Industrials
AMAZON.COM INC	4.21%	2.34%	USA	Consumer Discretionary
VISA-A	4.18%	0.61%	USA	Financials
LINDE RG	4.12%	0.31%	USA	Materials
JOHNSON CONTROLS INT	3.85%	0.06%	USA	Industrials
RELX PLC	3.59%	0.11%	UK	Industrials
NASDAQ OMX GRP	3.45%	0.03%	USA	Financials
Total	44.7%	9.4%		

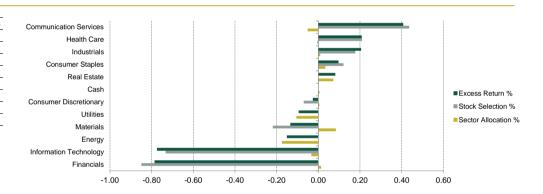
Source: UBP; data as at 30.04.2024

The index is the MSCI AC World NR USD, provided for information purposes only. The investment objective does not aim to replicate the index.

PERFORMANCE ATTRIBUTION

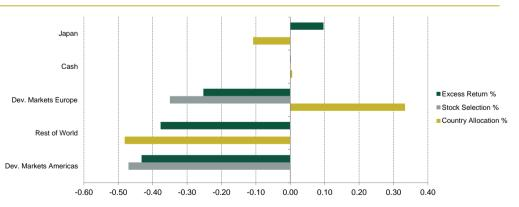
SECTOR PERFORMANCE ATTRIBUTION

Period	28/03/2024 - 30/04/2024
Net Return %	-4.34
Index Return %	-3.25
Excess Return %	-1.09
Allocation %	-0.15
Selection %	-0.93
Currency %	0.11
Residual %	0.00
Others %	-0.13



COUNTRY PERFORMANCE ATTRIBUTION

Period	28/03/2024 - 30/04/2024
Net Return %	-4.34
Index Return %	-3.25
Excess Return %	-1.09
Allocation %	-0.25
Selection %	-0.82
Currency %	0.11
Residual %	0.00
Others %	-0.13
•	



Source: UBP; data as at 30.04.2024

Past performance is not a guide to current or future results. See the disclaimer at the end of this document.

MAIN RELATIVE CONTRIBUTORS

	Portfolio	Index	Portfolio	Portfolio	Excess Return		
Name	Weight (avg)	Weight (avg)	Return	Contribution	Contribution	Country	Sector
ALPHABET-C	4.87%	1.15%	8.12%	0.37%	0.38%	USA	Communication Services
SCHNEIDER ELECTRIC	4.34%	0.17%	1.57%	0.07%	0.18%	France	Industrials
NOVO NORD BR/RG-B	4.42%	0.58%	1.39%	0.07%	0.16%	Denmark	Health Care
META PLATFORMS-A		1.55%			0.13%	USA	Communication Services
KERRY GRP-A-	2.48%	0.02%	1.70%	0.04%	0.11%	Ireland	Consumer Staples

MAIN RELATIVE DETRACTORS

	Portfolio	Index	Portfolio	Portfolio	Excess Return		
Name	Weight (avg)	Weight (avg)	Return	Contribution	Contribution	Country	Sector
AON-A RG	2.96%	0.09%	-15.30%	-0.48%	-0.38%	USA	Financials
ACCENTURE	3.24%	0.29%	-12.84%	-0.44%	-0.31%	USA	Information Technology
ROPER TECHNOLOGIES	2.98%	0.08%	-8.72%	-0.26%	-0.18%	USA	Information Technology
PARTNERS GRP HLDG N	2.55%	0.04%	-9.32%	-0.25%	-0.17%	Switzerland	Financials
ADOBE SYSTEMS	3.24%	0.31%	-8.29%	-0.28%	-0.17%	USA	Information Technology

Source: UBP; data as at 30.04.2024

The index is the MSCI AC World NR USD, provided for information purposes only. The investment objective does not aim to replicate the index.

Past performance is not a guide to current or future results. See the disclaimer at the end of this document.

HISTORICAL ANALYSIS

PORTFOLIO DATA

	Apr-24	Mar-24	Feb-24	Jan-24	Dec-23	Nov-23	Oct-23
Top 10 holdings weight	44.7%	43.6%	42.9%	44.3%	43.0%	43.4%	45.5%
Number of holdings	30	30	30	30	30	30	30
Tracking Error (1 year)	5.1%	5.1%	5.0%	5.1%	5.3%	5.1%	5.9%
Beta (1 year)	0.99	1.04	1.02	1.03	1.01	1.02	1.11
Large Caps (> USD 10 billion)	100.0%	100.0%	100.0%	100.0%	100.0%	100.0%	100.0%
Mid Caps (USD 2-10 billion)	0.0%	0.0%	0.0%	0.0%	0.0%	0.0%	0.0%
Small Caps (< USD 2 billion)	0.0%	0.0%	0.0%	0.0%	0.0%	0.0%	0.0%

BETA AND TRACKING ERROR - TRAILING 52 WEEKS



ESG SECTION

ESG Quality Score and Rating

	Fund	Index
ESG Quality Score	7.6	6.8
Environmental	6.6	6.0
Social	5.2	5.0
Governance	6.2	5.7
ESG Rating	AA	Α

Sources: UBP and MSCI ESG Research LLC – Reproduced by permission; data as at 30.04.2024 ESG Quality Score /10

Weighted Average Carbon Intensity (Tons CO2 / Sales in million of USD)

	Fund	Index
Weight Average Carbon Intensity	59.5	122.1

Source: @2024 MSCI ESG Research LLC - Reproduced by permission; data as at 30.04.2024

Although UBP SA's information providers, including without limitation, MSCI ESG Research LLC and its affiliates (the "ESG Parties"), obtain information from sources they consider reliable, none of the ESG Parties warrants or guarantees the originality, accuracy and/or completeness of any data herein. None of the ESG Parties makes any express or implied warranties of any kind, and the ESG Parties hereby expressly disclaim all warranties of merchantability and fitness for a particular purpose, with respect to any data herein. None of the ESG Parties shall have any liability for any errors or omissions in connection with any data herein. Further, without limiting any of the foregoing, in no event shall any of the ESG Parties have any liability for any direct, indirect, special, punitive, consequential or any other damages (including lost profits) even if notified of the possibility of such damages.

ESG Rating

The ESG Rating is derived from ESG Quality Score. The score is mapped to a seven-letter scale: best (AAA) to worst (CCC). The ESG Quality Score is mapped to a Letter Rating as follows: [8.6,10] -> AAA; [7.1, 8.6] -> AAA; [5.7, 7.1] -> A; [4.3, 5.7] -> BBB; [2.9, 4.3] -> BB; [1.4, 2.9] -> B, [0; 1.4] -> CCC.

ESG Quality Score

The ESG Quality Score represents either the ESG Ratings Final Industry-Adjusted Score or Government Adjusted ESG Score of the issuer. ESG Ratings indicate how well an issuer manages its most material ESG risks relative to sector peers. Government Ratings indicates overall environmental, social, and governance (ESG) performance of a region. While the three underlying scores (Environmental, Social, Governance) are absolute scores, the ESG Quality Score is relative to industry/regional peers and thus cannot be easily deducted from the three underlying scores.

Environmental Score

The ESG Environmental Score represents either the Intangible Value Assessment (IVA) Environmental Pillar Score or Government Rating Environmental Pillar Score of the issuer. The score indicates how well an issuer manages its environmental issues. Score ranges from 0-10. The Environmental Pillar Score represents the weighted average of all Key Issues that fall under the Environment Pillar.

Social Score

The ESG Social Score represents either the Intangible Value Assessment (IVA) Social Pillar Score or Government Rating Social Pillar Score of the issuer. The score indicates how well an issuer manages its social issues. Score ranges from 0-10. The Social Pillar Score represents the weighted average of all Key Issues that fall under the Social Pillar.

Governance Score

The ESG Governance Score represents either the Intangible Value Assessment (IVA) Governance Pillar Score or Government Rating Governance Pillar Score of the issuer. The score indicates how well an issuer manages its governance issues. Score ranges from 0-10. The Governance Pillar Score represents the weighted average of all Key Issues that fall under the Governance Pillar.

Name	UBAM - 30 Global Leaders Equity	Applicable Management fee ¹	AC USD: 1.50% IC USD: 1.00% UC USD: 0.75%	APC USD: 1.00% IPC USD: 0.63% UPC USD: 0.63%
Legal form	Sub-fund of UBAM, Luxembourg Domiciled SICAV, UCITS	Performance fee	10% above MSCI AC World (applicable only to P-shares	Net Return
Base Currency	USD	Registered Countries ²	AT, CH, DE, IS, IT, LU, UK,	AE, KR, SG, TW
Currency Hedged Share Classes	USD, AUD, CHF, EUR, GBP, SEK	ISIN	AC USD: LU0943495910 IC USD: LU0878192136 UC USD: LU1451287228	APC USD: LU0943496215 IPC USD: LU0878193530 UPC USD: LU1451288036
Cut-off time	13:00 (LU time)	Bloomberg Ticker	AC USD: UBGLAUS LX IC USD: UBGLIUA LX	
Inception date	17/01/2013*	Investment Manager	Union Bancaire Privée, UBI	PSA
Minimum Investment	None	Depositary Bank	BNP Paribas S.A. Luxembo	ourg Branch
Liquidity	Daily	Administrator	CACEIS Bank, Luxembourg	g Branch

¹ Main share classes mentioned. Other share classes are available. I: Institutional share class. U: RDR compliant share class. C: Capitalisation share class. P: Performance-fee share class.

Subscriptions to shares of the Fund can only be made on the basis of the current Key Investor Information Document (KIID), the full prospectus of the Fund, accompanied by the latest available audited annual report and the latest semi-annual report, if published thereafter and available from the fund's headquarters, the general distributor (Union Bancaire Privée, UBP SÁ, Geneva), or from the local representative for their country.

DISCLAIMER

This is a marketing document and is intended for informational and/or marketing purposes only. It is intended to be used only by the person(s) to whom it was delivered. It may not be reproduced (in whole or in part) or delivered, given, sent or in any other way made accessible, to any other person without the prior written approval of Union Bancaire Privée, UBP SA or any entity of the UBP Group (UBP). This document reflects the opinion of UBP as of the date of issue. This document is for distribution only to persons who are Professional clients or an equivalent category of investor as defined by the relevant laws (all such persons together being referred to as "Relevant Persons"). This document is directed only at Relevant Persons at an units not be acted on or relied on by persons when the Persons. It is not intended for distribution, publication, or use would be unlawful, nor is it directed at any person or entity at which it would be unlawful to direct such a document. In particular, this document may not be distributed in the United States of America, This document has not been produced by UBP's financial analysts and is not to be considered financial research, it is not subject to any guidelines on financial research in this document and does not uniformation and data obtained from reliable sources. However, UBP has not verified the information from third sources in this document and does not analysis. Nessatingue entiris have been made to enside that in the true content of any content is associated and the content of any content is associated and the content of any content is associated entire that is accuracy or completeness. UPP makes no representations, provides no warranty and gives no undertaking, express or implied, regarding any of the information, projections or opinions contained herein, nor does it accepts any liability whatsoever for any errors, omissions or misstatements. The information contained herein is subject to change without prior notice. UPP gives no undertaking to update this document or to contained herein, nor does it accepts any liability whatsoever for any errors, omissions or misstatements. The information contained herein is subject to change without prior notice. UPP gives no undertaking to update this document or to contain the provides in it which may become appearent. This document may refer to the pasts performance of investment interests. Past performance is not a guide to current or future results. The value of investment interests can folla size. Any capital invested may be at risk and the may be at risk and the may be at risk and may be at ri back some or all of their original capital. Any performance data included in this document does not take into account fees, commissions, and expenses charged on issuance and redemption of securities, nor any taxes that may be levied. Changés in exchange rates may cause increases or decreases in investors' returns. All statements other than statements of historical fact in this document are "forward-looking statements". Forward-looking statements do not guarantee future performances. The exchange rates may cause increases or decreases in investors returns. All statements other than statements or instructar tact in this document are Torward-looking statements. Forward-looking statements or not guarantee tuture performance, results, financial condition and prospects of an investment interest may differ materially from those expressed or implied by the forward-looking statements in this document as the projected or targeted returns are inherently subject to significant economic, market and other uncertainties that may adversely affect performance. UPB also disclasims any obligation to update statements, as a result of new information, future events or otherwise. The contents of this document should not be constructed as any form of advice or recommendation to purchase or sell any security or funds. It does not replace a prospectus or any other legal documents, which can be obtained free of charge from the registered office of a fund or from UBP. The opinions herein do not a suitability of any investment. In addition, the tax treatment of any investment in the fund(s) mentioned herein depends on each individual investor's circumstances. Investors are invited to carefully read the risk warnings and the regulations set out in the prospectus or other legal document should not be deemed an often or a solicitation to buy, subscribe to, or sell any currency, funds, products, or financial instruments, to make any investment in any particular in any particula financial projections included in this document do not constitute forecasts or budgets; they are purely illustrative examples based on a series of current expectations and assumptions which may not eventuate. The actual performance, results, financial

punitive, consequential or any other damages (including lost profits) even if notified of the possibility of such damages

This content is being made available in the following countries:

Switzerland: UBP is authorised and regulated in Switzerland by the Swiss Financial Market Supervisory Authority (FINMA). The head office is Union Bancaire Privée, UBP SA, 96-98 rue du Rhône, P.O. Box 1320, 1211 Geneva 1, Switzerland. ubp@ubp.com | www.ubp.com

om: UBP is authorised in the United Kingdom by the Prudential Regulation Authority (PRA) and is subject to regulation by the Financial Conduct Authority (FCA) and limited regulation by the PRA

France: Sales and distribution are carried out by Union Bancaire Gestion Institutionnelle (France) SAS, a management company licensed by the French Autorité des Marchés Financiers, - licence n° AMF GP98041; 116, av. des Champs Elysées I 75008 Paris, France T +33 1 75 77 80 80 Fax +33 1 44 50 16 19 www.ubpamfrance.com

Luxembourg: through UBP Asset Management (Europe) S.A., a Management Company authorised under Chapter 15 of the Law of 17 December 2010 relating to undertakings for collective investment (the "2010 Law") and an Alternative Investment Fund Manager authorised under the Law of 12 July 2013 (the "AIFM Law"), which manages undertakings for collective investment subject to Part I of the 2010 law and other types of funds which quality as alternative investment funds. 287-289, route d7Arton P.O. 80x 79 1150 Luxembourg T - 8352 228 007-1 F - 4532 228 007-1 F - 8352 2

Hong Kong: UBP Asset Management Asia Limited (CE No.: AOB278) is licensed with the Securities and Futures Commission to carry on Type 1 – Dealing in Securities, Type 4 – Advising on Securities and Type 9 – Asset Management regulated activities. The document is intended only for Institutional or Corporate Professional Investor and not for public distribution. The contents of this document have not been reviewed by the Securities and Futures Commission in Hong Kong. Investment involves risks. Past performance is not indicative of future performance. Investors should refer to the fund refer to the funder details, including the product features and risk factors. The document is intended only for Institutional Professional Investor involves risks. Past performance is not indicative of tuture performance. Investors should refer to the fund prospectus for further details, including the product features and risk factors. The document is intended only for institutional Professional Investing and not for public distribution. The contents of this document and any attachments/links contained in this document are for general information only and are not advice. The information does not take into account your specific investment objectives, financial situation and investment needs and is not designed as a substitute for professional advice. You should seek independent professional advice regarding the suitability of an investment product, taking into account your specific investment objectives, financial situation and investment needs before making an investment. The contents of this document and any attachments/links contained in this document have been prepared in good faith. UBP Asset Management Asia Limited (UBP AM Asia) and all of its affiliates accept no liability for any errors or omissions. Please note that the information may also have beenome outdated since its publication. UBP AM Asia makes no representation that such information is accurate, reliable or complete. In particular, any information sourced from third parties is not necessarily endorsed by UBP AM Asia has not checked the accuracy or completeness of such third-party information.

Singapore: This document is intended only for accredited investors and institutional investors as defined under the Securities and Futur es Act (Cap. 289 of Singapore) ("SFA"). Persons other than accredited investors or institutional investors under the SFA. This document has not been registered as a prospectus with the MAS. Accordingly, this document or material in connection with the offer or sale, or invitation for subscription or purchase, of this product may not be circulated or distributed, nor may the product be offered or sold, or be made the subject of an invitation for subscription or purchase, whether directly or indirectly, to persons in Singapore other t han (i) to institutional investors under Section 274 or 304 of the Securities and Futures Act (Cap. 289) of Singapore pursuant to Section 275 or 305 of the SFA, and in accordance with the conditions specified in Section 275 or 305 of the SFA, or (iii) otherwise pursuant to, and in accordance with the conditions of, any other applicable provision of the SFA. This advertisement has not been reviewed by the Monetary Authority of Singapore

Any subscriptions not based on the funds' latest prospectuses, KIDs or KIIDs (as appropriate), annual or semi-annual reports or other relevant legal documents (the "Funds' Legal Documents") shall not be acceptable. The KID is also available in the local language of each country where the share class is registered and available on UBP Website: https://www.ubp.com/en/funds.html. The Funds' Legal Documents may be obtained free of charge from Union Bancaire Privée, UBP SA, 69-89 rue du Rhône, PO. Box 1320, 1211 Geneva 1, Switzerland (UBP), from UBP Asset Management (Europe) SA, 287-92 rue du Arlon, 1150 Luxembourg, Grand Duchy of Luxembourg, and from Union Bancaire Gestion Institutionnelle (France) SAS, 116 avenue des Champs-Elysées, 7508 Paris, France. The English version of the prospectus of the Fund as well as a summary of investor rights associated with an investment in the Fund are available on www.ubp.com. The fund's management company may decide to terminate or cause to terminate the arrangements made for the marketing of its collective investment undertakings in accordance with Article 93a of Directive 2009/65/EC. The Swiss representative and paying agent of the foreign funds mentioned herein is UBP. The Funds' Legal Documents may be obtained free of charge from UBP, as indicated above.

² We remind you that depending on the country, certain share classes may or may not be registered. Please inform yourself about them before any subscription.

^{*} Inception date corresponds to when the new strategy was launched